



Cook

Whether entertaining friends or simply caring for your family, Parmco has a cooking solution for you. The entire range of Parmco ovens and freestanding stoves offer you excellent functionality, coupled with superb styling. Designed to deliver an exceptional cooking experience and backed by leading industry warranties, Parmco products are must haves in any modern kitchen.

Freestanding Stoves

Gas

Cool Touch Door Technology

Fully ventilated doors, triple glazed glass and advanced cooling combines to produce "cool touch door technology". Through this clever combination of design and functionality, the technology of Parmco's oven doors produces low door temperatures, making it safe for those little fingers.

Gas 600 Freestanding Stove







Gas 900 Freestanding Stove







AR 600-GAS GAS

AR 900-GAS GAS

Size	600mm	900mm
Oven capacity	56 Litre	107 Litre
Functions	***	***
Oven type	Gas	Gas
Cook top	Gas burner	Gas burner
Can be jetted for LPG or natural gas	√	√
Electrical outlet required	10 amp	10 amp
Cool touch door technology	√	√
Utility drawer	√ .	√
Flame failure safety	√ .	√
Electronic timer		

Licotronic time

Twin fans for fast heat up



Combination

Combination 600 Freestanding Stove







AR 600

Combination 900 Freestanding Stove







AR 900

Freestanding Stoves

Combination

Combination 600 Extendable Legged Freestanding Stove Combination 900 Extendable Legged Freestanding Stove













AR 600-LEG

AR 900-LEG

Size	600mm	900mm
Oven capacity	56 Litre	107 Litre
Functions	****	****
Oven type	Electric	Electric
Cook top	Gas burner	Gas burner
Can be jetted for LPG or natural gas	1	1
Electrical outlet required	15 amp	15 amp
Cool touch door technology	1	J
Utility drawer		
Flame failure safety	√	J
Electronic timer	1	J
Twin fans for fast heat up		1



Ceramic

Ceramic Top 600 Freestanding Stove















AR 600-CER

AR 900-CER

600mm	900mm
56 Litre	107 Litre
**** ***	**** ***
Electric	Electric
Ceramic	Ceramic
32 amp	50 amp
√	√
√	√
√	1
√	1
	√

21

Freestanding Stoves

Combination

Combination 900 Freestanding Stove One and a Half Oven Combination Obsidian 900 Freestanding Stove







Main Oven

Half Oven





FS9S-5-2

AR 900-OBS

Size	900mm		900mm
OIZE	Main oven	Half Oven	30011111
Oven capacity	70 Litre	36 Litre	107 Litre
Functions	****	****	**** ***
Oven type	Electric		Electric
Cook top	Gas burner		Gas burner
Can be jetted for LPG or natural gas	<u>√</u>		1
Electrical outlet required	20 amp		15 amp
Cool touch door technology	1		1
Utility drawer	1		1
Electronic timer	1		1
Flame failure safety	√		1
Twin fans for fast heat up		1	



Electric

Ceramic

Electric 540 Freestanding Stove

Ceramic 540 Freestanding Stove



















FS54R

FS54CER

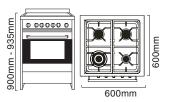
540mm	540mm
70 / 20 Litre Oven / Grill	70 / 20 Litre Oven / Grill
****	****
Electric	Electric
Electric (radiant coil elements)	Ceramic
32 amp	32 amp
1	√

23

Freestanding Stove Specs

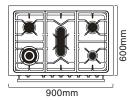
Gas

600MM Freestanding Gas Stove with 3 Gas & 1 Wok Burner AR 600-GAS GAS



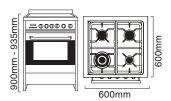
900MM Freestanding Gas Stove with 3 Gas, 1 Wok & 1 Fish Burner AR 900-GAS GAS



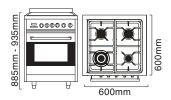


Combination

600MM Freestanding Stove with 3 Gas & 1 Wok Burner AR-600

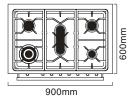


600MM Extendable Legged Freestanding Stove with 3 Gas & 1 Wok Burner AR 600-LEG



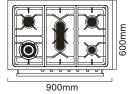
900MM Freestanding Stove with 3 Gas, 1 Wok & 1 Fish Burner **AR-900**





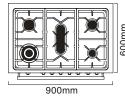
900MM Extendable Legged Freestanding Stove with 3 Gas, 1 Wok & 1 Fish Burner AR 900-LEG





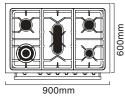
900MM Obsidian Freestanding Stove with 3 Gas, 1 Wok & 1 Fish Burner **AR 900-OBS**





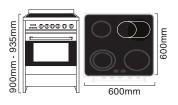
900MM Freestanding Stove, 1 & a Half Door with 3 Gas, 1 Wok & 1 Fish Burner FS9S-5-2



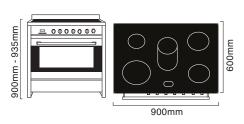


Ceramic

600MM Freestanding Stove with Ceramic Top AR 600-CER



900MM Freestanding Stove with Ceramic Top AR 900-CER



Ceramic/Electric

540MM Freestanding Stove

FS54R / FS54CER





Pyrolytic, Electric or 70L capacity...

What type of oven is best for your home?

Your home is unique to you and your family which means you need to choose the type of oven that best suits your needs. At Parmco, we have a wide range of ovens that perform cooking duties in different ways. But how do you choose the perfect fit? Here are a few helpful tips to explain the different functions performed by different types of ovens, to help you make the best decision for your home.

Pyrolytic

By selecting the Pyrolytic function the oven door locks and temperatures reach up to 450 degrees! All the grease and fat burns to a crisp for you to simply wipe out the inside of the oven. Oven's door may require additional cleaning.

Best thing is, it works on the roasting dishes too.

Electric

Parmco's built-in electric ovens have a full range of cooking functions and temperatures, giving you more control and flexibility.

What's more, all Parmco ovens have an A class energy efficiency!

Featuring triple glazed cool touch door technology, Parmco's oven doors produce low door temperatures making it safe even for the little fingers to touch.

70L capacity

Parmco offer you the option of different oven sizes and capacity's to suit every cooking style. With our 60cm built-in ovens providing a huge 70L usable capacity, you can fit a family size roast or any large dish.









Inbuilt Ovens

70L capacity ovens

With Parmco's new 60cm bulilt-in ovens providing a huge 70L usable capacity, you can fit a family size roast or any other large dish. Two bright lights combined with the large viewing window on the outer door, allow you to clearly see what's going on in the oven. Finished in a stunning black glass with stainless steel edge, this range creates a classic yet modern design to match your kitchen. Plus, with the touch control panel and easy to read display, you have all functions under your control!

70L Multi-zone oven

Different cooking zones in one oven give you greater flexibility and control when you want it. It's simple: heat only the zone you want – top, bottom, multizone or as one large zone. Each zone is independent of the other, so you can select different functions and temperatures at the same time! Heating only the zone you need is also energy and time efficient!

Electric

Electric Touch 70L Inbuilt Oven



Electric Touch 70L











PPOV-6S-70

PPOV-6S-MULTI

Size	600mm	600mm
Oven capacity	70 Litre	70 Litre
Functions	****	**** ***
Oven type	Electric	Electric
Electrical outlet required	15 amp	20 amp
Timer	Electronic	Electronic
Fan forced cooking	√	√
Cool touch door technology	√	√
Telescopic rails	√	√
European A-level energy efficiency	√	√
Child lock	√	√
Touch controls	√	√
Catalytic self-cleaning panels	√	√
Multi-zone cooking flexibility		1
Pyrolytic function		



Electric Touch Inbuilt Oven

Electric Double Inbuilt Oven











PPOV-9S-48

PPOV-6S-DT-1

900mm	600mm,	
	Main oven	Top oven
105 Litre	56 Litre	33 Litre
**** ****	****	**
Electric	Electric	
15 amp	20 amp	
Electronic	Electronic	
√	1	
√	1	
√	1	
√		
√		
√	√ (main oven only))

27

Inbuilt Ovens

Pyrolytic Oven

This is the oven you have to have in your kitchen. The PPOV-6S-PYRO-1 in stainless steel is 600mm wide and comes with digital touch display, retractable selector knobs, quadglaze cool touch door and child safety lock. The PPOV-6S-PYRO-1 has ten cooking functions including the pyrolytic cleaning mode. When the pyrolytic function is selected the oven door locks and temperatures reach up to 450 degrees! All the grease and fats burn to a crisp for you to simply wipe the inside of the oven.

Electric

Electric Pyrolytic Inbuilt Oven



Electric Touch Inbuilt Oven











PPOV-6S-PYRO-1

PPOV-6S-10-1

Size	600mm	600mm
Oven capacity	65 Litre	56 Litre
Functions	**** ****	****
Oven type	Electric	Electric
Electrical outlet required	15 amp	15 amp
Timer	Electronic	Electronic
Fan forced cooking	√	√
Cool touch door technology	√	√
Telescopic rails		1
European A-level energy efficiency	√	1
Child lock	√	√
Touch controls		√
Catalytic self-cleaning panels		
Pyrolytic function	√	



Electric 8 series Inbuilt Oven

Electric 8 series Inbuilt Oven

Electric 8 series Inbuilt Oven













OV-4-6W-8, OV-4-6S-8

OV-2-6S-8

OV-1-6W-8, OV-1-6S-8

600mm	600mm	600mm
56 Litre	56 Litre	56 Litre
****	**** ***	****
Electric	Electric	Electric
15 amp	15 amp	15 amp
Electronic	Electronic	Electronic
√	√	√
J	√	√
J	√	√
1	1	1

Inbuilt Ovens

Electric

All Parmco ovens offer precise cooking control with excellent multi-functions, including fan forced, grilling and even catalytic self clean panels on selected models.

Electric 5 series Inbuilt Oven

Electric 5 series Inbuilt Oven

And more importantly, all Parmco ovens have an A class energy efficiency.

What is European A-Level energy efficiency?

The European Energy Efficiency of the appliance is rated in terms of a set of energy efficiency classes from A to G, A being the most energy efficient, G the least efficient. This means that the appliance is using less energy to provide the same level of performance. All Parmco ovens have an A class energy efficiency. This is achieved by a new insulation system which ensures that the heat is kept in the oven. It also avoids overheating of the external surfaces, giving the ovens the extra benefit of having cool touch doors.





OV-4-6S-5

OV-2-6S-5





















OV-4-6S-5

OV-2-6S-5

Size	600mm	600mm
Oven capacity	56 Litre	56 Litre
Functions	****	****
Oven type	Electric	Electric
Electrical outlet required	15 amp	15 amp
Timer	Mechanical	Mechanical
Fan forced cooking	1	J
Cool touch door technology	1	. ↓
Telescopic rails		
European A-level energy efficiency	1	J
Child lock		
Touch controls		
Catalytic self-cleaning panels		
Pyrolytic function		



Gas

Electric 5 series Inbuilt Oven

Gas Inbuilt Oven





OV-1-6S-GAS











OV-1-6W-5, OV-1-6S-5

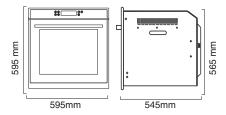
OV-1-6S-GAS

600mm	600mm
56 Litre	56 Litre
****	****
Electric	Gas - can be jetted for LPG / NG
15 amp	15 amp
Mechanical	Mechanical
1	
1	√
1	

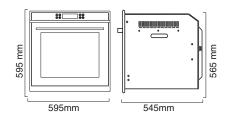
Inbuilt Ovens Specs

Electric

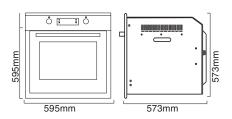
8 Function Electric Touch Inbuilt Oven **PPOV-6S-70**



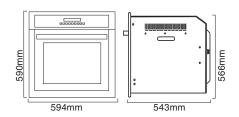
9 Function Electric Multi-zone Inbuilt Oven PPOV-6S-MULTI



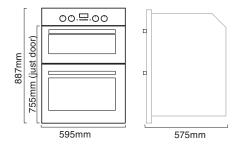
10 Function Electric Pyrolytic Inbuilt Oven **PPOV-6S-PYRO-1**



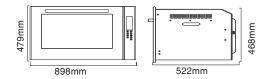
10 Function Electric Touch Inbuilt Oven **PPOV-6S-10-1**



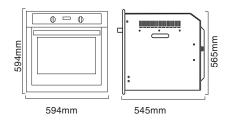
8+2 Function Electric Double Inbuilt Oven **PPOV-6S-DT-1**



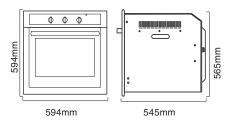
10 Function, 900mm Electric Touch Inbuilt Oven **PPOV-9S-48**



8 Function Electric Inbuilt Oven (8 Series) OV-1-6W-8 / OV-1-6S-8, OV-2-6S-8, OV-4-6W-8 / OV-4-6S-8



5 Function Electric Inbuilt Oven (5 Series) OV-1-6W-5 / OV-1-6S-5, OV-2-6S-5, OV-4-6S-5

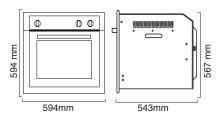


Inbuilt Oven Specs



Gas

4 Function Gas Inbuilt Oven **OV-1-6S-GAS**



Microwaves

Microwave

30L Microwave

Combination Microwave













MW-1

MW-1-COMBI

Size	520mm	520mm
Capacity	30 Litre	30 Litre
Power settings	****	****
Power level	900 watts	900 watts
Oven power		1350 Watts
Electrical outlet required	10 amp	10 amp
Timer	Electronic	Electronic
Internal light	J	√
Stainless steel interior	J	√
Easy defrost	J	√
Combination microwave oven		√
Oven grill option		√



Integrated Microwave Oven

Microwave Oven







MWM-1

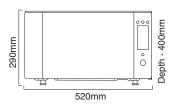
594mm
25 Litre

900 watts
1450 watts
10 amp
Electronic
√
√
√
√
√

Microwave

Specs

Stainless Steel 30L Microwave MW-1



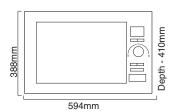
Microwave & Grill Oven

Stainless Steel 30L Combination Microwave **MW-1-COMBI**



520mm

Stainless Steel 25L Integrated Microwave Oven MWM-1



Cooktops

Flexibility and Functionality

Our cooktops range has been designed for maximum flexibility and functionality. Whether you prefer gas, electric, ceramic or induction style cooking we have the size and configuration for you. Easy controls, the latest safety features and easy clean surfaces will enhance your cooking experience.

Electric

Electric Cook Top



HOB2S-2E-1



HOB6W-4E-4



HOB6S-4E-4

HOB2S-2E-1, HOB6W-4E-4, HOB6S-4E-4



Gas

Gas Cook Top



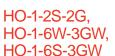
HO-1-2S-20



HO-1-6W-3GW



HO-1-6S-3GW





Sizes available	Domino, 600mm	Domino, 600mm
Hob type	Electric	Gas hob
Power settings	****	
Heat indicators	1	
Electrical outlet required	15 amp/30 amp	10 amp
Easy clean surface	1	√ .
Automatic ignition		J
Flame failure safety		1
Can be jetted for LPG or natural gas		√ .
Powerful 5.1KW burner		
Low profile design		
Child lock		

Timer function



Gas Power Burner Cook Top



HO-6-6S-3GW



HO-6-77S-4GW



HO-6-9S-4GW


HO-6-6S-3GW, HO-6-77S-4GW, HO-6-9S-4GW



Gas Low Profile Cook Top



HO-2-6S-46



HO-2-75S-4GW




HO-2-9S-4GW

HO-2-6S-4G, HO-2-75S-4GW, HO-2-9S-4GW



Gas Black Glass Cook Top



HO-7-6G-3GW



HO-7-9G-4GW

HO-7-6G-3GW, HO-7-9G-4GW



600, 770, 900mm	600, 750, 900mm	600, 900mm
Gas Hob	Gas hob	Gas hob
10 amp	10 amp	10 amp
1	√ .	1
1	√ .	J
1	√ .	√
1	√	√
1		
	1	√

Cooktops

Ceramic

Induction Cooktops

Induction cooking works by using magnetic energy to heat the pot or pan. Put simply, the pot becomes the element. Induction cooking provides instant heat, precise heat control and very efficient energy consumption.

The latest technology of zoneless induction cooking allows you to place pots of various sizes anywhere within the zones and the cooktop will automatically recognise the pot.

Ceramic Cook Top



HO-4-2NF-CER-T*



HO-4-6S-CER



HO-4-6NF-CER

HO-4-2NF-CER-T*, HO-4-6S-CER, HO-4-6NF-CER



Ceramic Touch Cook Top



HO-4-6NF-CER-T / HO-4-6S-CER-T



HO-4-77NF-CER-T



HO-4-9NF-CER-T-1

HO-4-6S-CER-T, HO-4-6NF-CER-T, HO-4-77NF-CER-T, HO-4-9NF-CER-T-1



Sizes available	Domino, 600mm	600, 770, 900mm
Hob type	Ceramic hob	Ceramic hob
Power settings	****	****
Control type	*Touch / Knob	Touch
Electrical outlet required	15amp / 30 amp	30 amp
Heat indicators	√	√
Excessive heat protection		√
Easy clean surface		J
Child lock	√* (HO-4-2NF-CER-T only)	J
Timer function		√
Boost function		



Induction

Induction Cook Top Induction Zoneless Cook Top





HO-4-6NF-INDUCT1



HO-4-6NF-ZLINDUCT

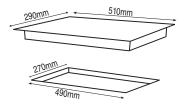


600mm	600mm
Induction	Zoneless Induction
****	****
Touch	Touch
30 amp	30 amp
1	J
√	√ .
√	√ .
√	√
1	√
1	1

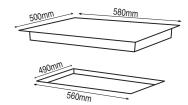
Cooktop Specs

Electric

300mm Stainless Steel Electric Domino Hob **HOB2S-2E-1**



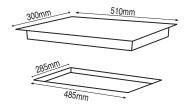
600mm White & Stainless Steel 4 Element Electric Hob HOB6S-4E-4 / HOB6W-4E-4



Gas

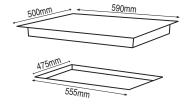
300mm Stainless Steel 2 Gas Burner Domino Hob

HO-1-2S-2G



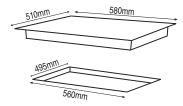
600mm Stainless Steel/White 3 Gas & 1 Wok Burner Hob

HO-1-6S-3GW / HO-1-6W-3GW



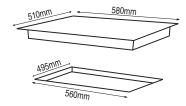
600mm Stainless Steel Low Profile 4 Gas Burner Hob

HO-2-6S-4G



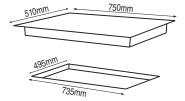
600mm Stainless Steel 3 Gas & 1 Wok **Burner Hob**

HO-6-6S-3GW



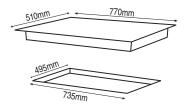
750mm Stainless Steel Low Profile 4 Gas & 1 Wok Burner Hob

HO-2-75S-4GW



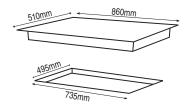
770mm Stainless Steel 4 Gas Burner Hob

HO-6-77S-4GW



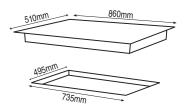
900mm Stainless Steel Low Profile 4 Gas & 1 Wok Burner Hob

HO-2-9S-4GW



900mm Stainless Steel 4 Gas & 1 Wok **Burner Hob**

HO-6-9S-4GW

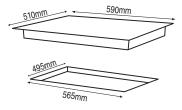




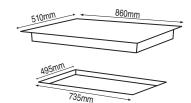
Gas

600mm Black Glass 3 Gas & 1 Wok Burner Hob

HO-7-6G-3GW



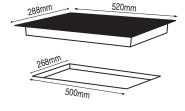
900mm Black Glass 4 Gas & 1 Wok Burner Hob **HO-7-9G-4GW**



Ceramic

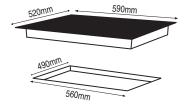
Ceramic Domino Hob with Touch Controls

HO-4-2NF-CER-T

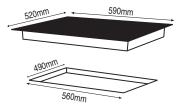


600mm Ceramic Hob, Stainless Steel frame

HO-4-6S-CER / HO-4-6S-CER-T

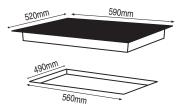


600mm Frameless Ceramic Hob **HO-4-6NF-CER**



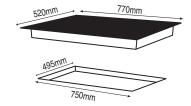
600mm Ceramic Hob with Touch Controls

HO-4-6NF-CER-T



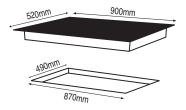
770mm Frameless Ceramic Hob with Touch Controls

HO-4-77NF-CER-T



900mm Frameless Ceramic Hob with Touch Controls

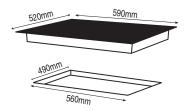
HO-4-9NF-CER-T-1



Induction

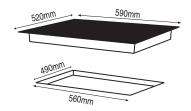
600mm Frameless Induction Hob with Touch Controls

HO-4-6NF-INDUCT1



600mm Zoneless, Frameless Induction Hob with Touch Controls

HO-4-6NF-ZLINDUCT



Accessories

Oven Trays & Accessories

Griddle-1 **520mm long x 270mm wide**



Griddle-2 378mm long x 248mm wide



AR CAT-600 / AR CAT-900 Catalytic Liners compatible with 600 and 900mm AR stoves range



Wire Rack Available for most models



Cookie Tray
Tray-3: 310mm x 200mm,
Tray-6: 310mm x 370mm





Roasting Dish



Cook Top Trivet & Accessories

Heavy Cast Iron



Scraper



Microwave Accessories

Microwave Trim Kit MW-1-TRIM

The 30 Litre Microwave from Parmco can be built in to your cabinetry with the fantastic MW-1-TRIM Trim Kit as well as the MW-1-COMBI combination microwave.



Induction, Electric or Gas...

What type of cooktop is best for your home?

Your home is unique to you and your family which means you need to choose the type of cooktop that best suits your needs. At Parmco, we have a wide range of cooktops that perform cooking duties in different ways. But how do you choose the perfect fit? Here are a few helpful tips to explain the different functions performed by different types of cooktops, to help you make the best decision for your home.

Induction

An induction cooktop works by using magnetic energy to heat the pot or pan, put simply - the pot is the element.

Induction cooking provides very fast heat up, precise heat control and very efficient energy consumption.

The latest technology of zoneless induction cooking allows you to place pots of various sizes anywhere within the zones and the cooktop will automatically recognise the pot.



Parmco's electric cooktops are easy to use and clean.

Featuring two or four elements, including a rapid heat element marked by a red spot, the cooktop gives you great control in selecting a cooking temperature suitable for all types of cooking.

Gas

With a sleek stainless steel design combined with durable cast iron trivets, a gas cooktop is suitable even for the most passionate cooks.

With two, four and five powerful burners including wok burner, you have the convenience of selecting a slow simmer or a powerful setting for stir-fries and steaks.

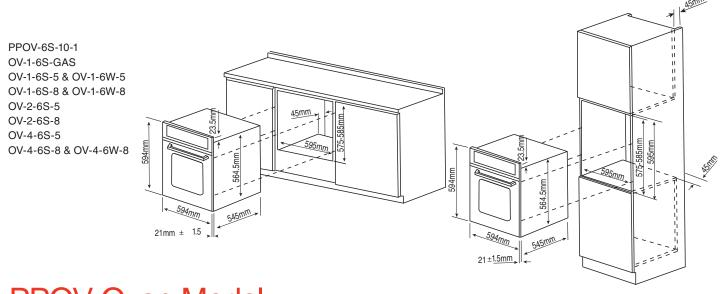






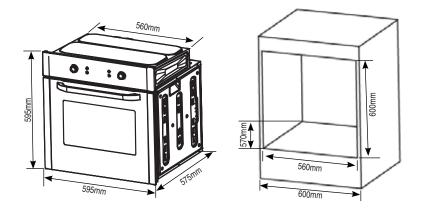
Oven Installation Requirements

PPOV & OV Oven Model



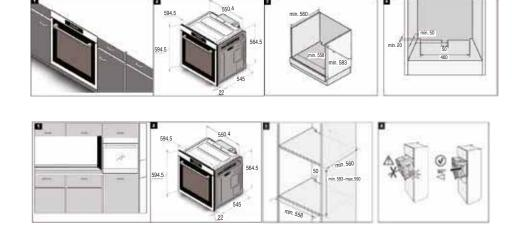
PPOV Oven Model

PPOV-6S-PYRO-1

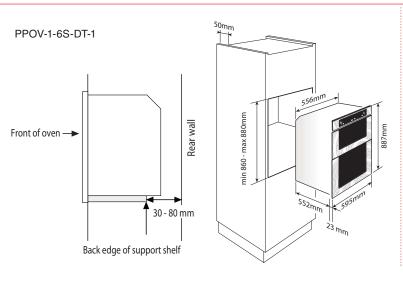


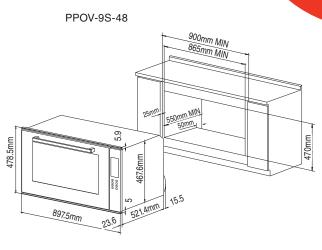
70L PPOV Oven Model

PPOV-6S-70 PPOV-6S-MULTI



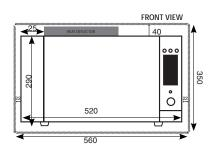
PPOV Oven Model

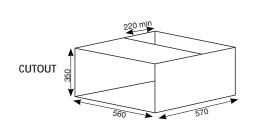


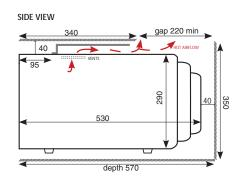


Combination Microwave Oven

MW-1-COMBI

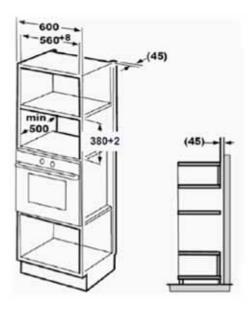






Combination Microwave & Grill

MWM-1



MW-1-TRIM Trim Kit For MW-1 Microwave Oven

*PLEASE NOTE: The trim kits sizes and instructions included here are only to be used as reference. The instructions that come with the Trim Kit are to be used for installation purposes.

Cabinet's inner dimension in transverse direction is 566mm. This is the minimum distance from the left batten to the right batten. Do not alter.

Cabinet's inner dimension in lengthways direction is 366mm. This is the minimum distance from the top batten to the bottom batten. Do not alter.

Cabinet's depth should be no less than 550mm.

Outside dimension of the cabinet should be no less than 596mm as the frame length is 592mm.

Cabinet's board is between 15mm and 20mm thick.



